

Daily Derivatives & Market Report

CONTENTS

Page No.	Particulars
2	Market Summary
3	Nifty Futures – Derivatives Snap
4	Bank Nifty Futures – Derivatives Snap
5	Activity in Nifty Options
6	What do Nifty Technical suggest
7	Derivative Analysis
8	Disclaimer

Index Trend Analysis

Pivot(Daily)	Close	S2	S1	Pivot	R1	R2	Daily	Weekly	Monthly
Nifty	10793	10647	10720	10808	10880	10968	Neutral	Neutral	Neutral
Sensex	35892	35451	35671	35954	36174	36457	Neutral	Neutral	Neutral
Nifty Futures	10826	10659	10743	10840	10924	11021	Neutral	Neutral	Neutral
Bank Nifty	27175	26897	27036	27217	27356	27537	Buy	Buy	Neutral
CNX IT	14447	14248	14347	14471	14570	14694	Neutral	Neutral	Buy
CNX Midcap	17677	17472	17575	17756	17858	18040	Neutral	Neutral	Neutral
CNX Small Cap	6411	6335	6373	6434	6472	6534	Neutral	Neutral	Neutral



Market Summary

Domestic Indices	Close	Points	% Chg
SENSEX	35891.5	-363.1	-1.0
NIFTY	10792.5	-117.6	-1.1
MIDCAP	15232.2	-194.2	-1.3
SMLCAP	14658.2	-108.7	-0.7
BSEFMC	11717.1	-80.6	-0.7
AUTO	20103.5	-622.9	-3.0
POWER	1974.3	-29.9	-1.5
REALTY	1813.4	-24.1	-1.3
BSE IT	14183.0	40.1	0.3
BANKEX	30379.3	-236.2	-0.8
OILGAS	13639.1	-175.1	-1.3
METAL	11346.6	-405.4	-3.5

Currency Futures	Close	Pre. Pts	% Chg
29-Jan-19 EUR-INR	80.61	80.18	0.54
29-Jan-19 USD-INR	70.35	69.66	0.99
29-Jan-19 GBP-INR	89.25	89.27	-0.03
29-Jan-19 JPY-INR	64.55	63.63	1.43

Advance/ Decline	Adv	Dec	Un Ch.
NSE	541	1211	113
BSE	923	1637	157

FII/DII Capital Mkt*	Buy	Sell	Net
FII	2574	3195	(621)
DII	3075	3301	(226)

*NOTE: - FII AND DII data figure is provisional

Market Commentary

Easing microeconomic data dragged the Indian equity markets lower on Wednesday, with both the larger peers, Sensex and Nifty, saw a drastic loss of around 1% each. The start of the day was lackluster, as the government once again missed its Rs 1 lakh crore target of gathering revenue from Goods and Services Tax (GST) in the month of December 2018. The GST collection declined to Rs 94,726 crore in December, lower than Rs 97,637 crore collected in November. The fall in revenue collection raised concerns that the government may not be able to contain the fiscal deficit to 3.2% of the Gross Domestic Product (GDP). Domestic sentiments got further hit after the Indian manufacturing sector slowed down in the month of December, despite easing cost inflationary pressures. Growth was curtailed by competitive pressures, labour issues and challenging public policies. As per the survey report, the Nikkei India Manufacturing Purchasing Managers' Index (PMI) - a composite single-figure indicator of manufacturing performance eased to 53.2 in December from 54 in November.

The market participants also got cautious with a private report stating that the Reserve Bank of India's (RBI) estimates of the gross non-performing asset (GNPA) ratio, in severe stress scenarios, for the quarter ahead have been inaccurate five out of six times in its financial stability reports (FSR) since FY16. In the second half of the session, the equity benchmarks saw steep fall, on the back of weak cues from European and Asian markets.

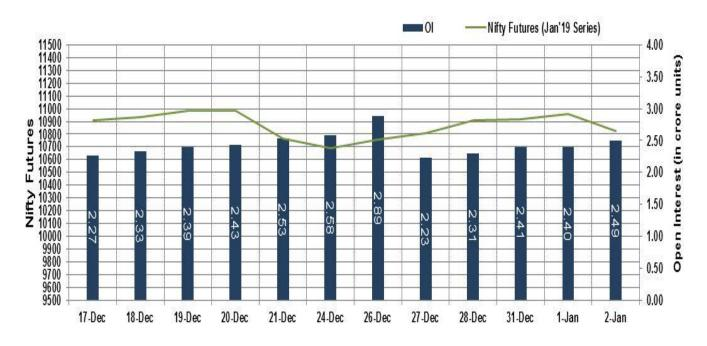
Market Turnover & FII Derivative Data

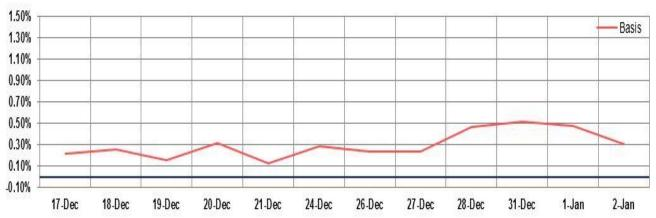
Market TO	Current	Previous	Net%
BSE CASH	2252	2293	(2)
NSE CASH	28239	18053	56
NSE FO	567285	567489	(0)

FII Derivatives	Buy	Sell	Net
Ind. Futures	3753	4570	(817)
Ind. Options	142014	141933	81
Stk. Futures	12989	13959	(971)
Stk. Options	6369	6275	94



Nifty Futures







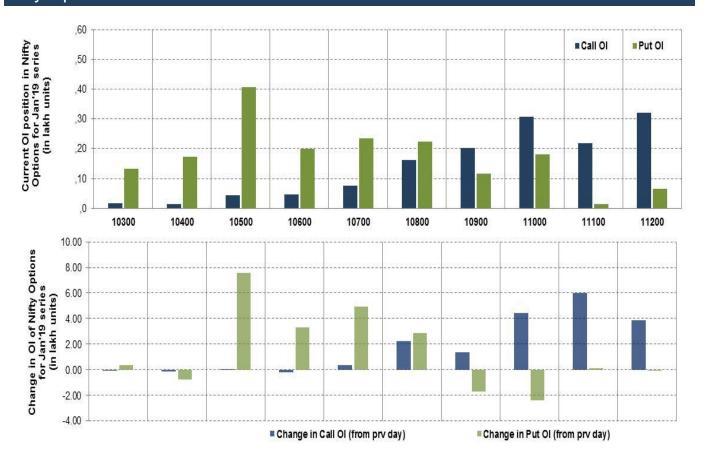
Bank Nifty Futures







Nifty Options



Note – Change in OI of Nifty Options refers to change from previous trading day Source-NSE, SIHL Derivatives Research (Institutional Equities)

- → Among Nifty calls 11,200 SP from the Jan month expiry was the most active call with an addition of 0.38 million in open interest.
- → Among Nifty puts, 10,500 SP from the Jan month expiry was the most active put with an addition of 0.75 million open interests.
- → The maximum OI outstanding for Calls was at 11,200 SP (3.20mn) and that for Puts was at 10,500 SP (4.07mn)



Nifty Technical & Indices Levels



Nifty Cash prices have settled at 10792.50 down by 1.08 percent from the previous close. On the upper side it has resistance of 10850 and 10900 levels, while lower side it has support of 10700 and 107650 levels. Intraday traders should be cautious and take position accordingly.



Fresh Longs ↑ Open Interest ↑ Pr					
Script	Prev. OI	Cur. OI	% Chg. OI	LTP	Price % Chg
FEDERALBNK	40,411,000	45,654,000	12.97	95.45	1.81
BEML	1,503,600	1,678,600	11.64	928.55	2.16
HINDPETRO	13,076,700	14,538,300	11.18	253.15	0.28
ASIANPAINT	5,082,000	5,398,200	6.22	1390.90	0.71
Short-Covering ↓ Open Interest	Price				
Script	Prev. OI	Cur. OI	% Chg. Ol	LTP	Price % Chg
NMDC	20,778,000	20,358,000	-2.02	95.95	1.11
NBCC	37,568,000	36,624,000	-2.51	58.05	0.96
SUNPHARMA	56,052,700	54,091,400	-3.50	441.20	1.33
NCC	47,816,000	45,944,000	-3.92	89.90	0.39
Fresh Shorts ↑ Open Interest ↓ P	rice				
Script	Prev. OI	Cur. OI	% Chg. OI	LTP	Price % Chg
EICHERMOT	268,375	338,750	26.22	21271.45	-8.91
HINDALCO	28,497,000	32,490,500	14.01	215.10	-4.12
JUBLFOOD	2,427,500	2,742,000	12.96	1246.65	-0.98
UJJIVAN	2,993,600	3,380,800	12.93	275.95	-0.07
Long Unwinding ◆ Open Interest	→ Price				
Script	Prev. OI	Cur. OI	% Chg. OI	LTP	Price % Chg
MUTHOOTFIN	2,157,000	2,025,000	-6.12	504.30	-1.73
JPASSOCIAT	112,750,000	105,490,000	-6.44	7.45	-5.10
SYNDIBANK	22,905,000	21,360,000	-6.75	39.30	-2.00
CHENNPETRO	1,292,400	1,177,200	-8.91	282.05	-2.47

Disclaimer:

The Information provided by SMS or in newsletter or in any document has been prepared by Shah Investor's Home Ltd (SIHL). The Information provided by SMS or in newsletter does not constitute an offer or solicitation for the purchase or sale of any financial instrument or as an official confirmation of any transaction. The information contained herein is from publicly available data or other sources believed to be reliable, but we do not represent that it is accurate or complete and it should not be relied on as such. SIHL or any of its affiliates/ group companies shall not be in any way responsible for any loss or damage that may arise to any person from any inadvertent error in the information contained in this report or SMS. This Information provided by SMS, reports or in newsletter is provided for assistance only and is not intended to be and must not alone be taken as the basis for an investment decision. The user assumes the entire risk of any use made of this information. Each recipient of this Information provided by SMS, report or in newsletter should make such investigation as it deems necessary to arrive at an independent evaluation of an investment in the securities of companies referred to in this information provided by SMS, report or in newsletter (including the merits and risks involved), and should consult his own advisors to determine the merits and risks of such investment. The investment discussed or views expressed may not be suitable for all investors. This information is strictly confidential and is being furnished to you solely for your information.

The information should not be reproduced or redistributed or passed on directly or indirectly in any form to any other person or published, copied, in whole or in part, for any purpose. The information provided by report or SMS is not directed or intended for distribution to, or use by, any person or entity who is a citizen or resident of or located in any locality, state, country or other jurisdiction, where such distribution, publication, availability or use would be contrary to law, regulation or which would subject SIHL and affiliates/ group companies to any registration or licensing requirements within such jurisdiction. The distribution of this Information provided by SMS or in newsletter in certain jurisdictions may be restricted by law, and persons in whose possession this Information provided by SMS or in newsletter comes, should inform themselves about and observe, any such restrictions. The information given or Information provided by SMS, report or in newsletter is as of the date of the issue date of report or the date on which SMS provided and there can be no assurance that future results or events will be consistent with this information. This information is subject to change without any prior notice. SIHL reserves the right to make modifications and alterations to this statement as may be required from time to time. However, SIHL is under no obligation to update or keep the information current.

Nevertheless, SIHL is committed to providing independent and transparent recommendation to its client and would be happy to provide any information in response to specific client queries. Neither SIHL nor any of its affiliates, group companies, directors, employees, agents or representatives shall be liable for any damages whether direct, indirect, special or consequential including lost revenue or lost profits that may arise from or in connection with the use of the information. Past performance is not necessarily a guide to future performance. The disclosures of interest statements incorporated in the Information provided by SMS, report or in newsletter are provided solely to enhance the transparency and should not be treated as endorsement of the views expressed in the report. The analyst for this report certifies that all of the views expressed in this report accurately reflect his or her personal views about the subject company or companies and its or their securities, and no part of his or her compensation was, is or will be, directly or indirectly related to specific recommendations or views expressed in this report.

About Us:

Shah Investor's Home Ltd (SIHL) is an ISO 9001:2008 Certified financial Services Company established in 1994 at Ahmadabad, Gujarat. Customer satisfaction is guaranteed through our diversified product portfolio, professional management and customer first attitude. SIHL was the first broking house in Gujarat with membership in National Securities Depository Ltd (NSDL) and was the first broking name providing services in NSE F&O in Ahmedabad. Today, SIHL ranks among the top most players in Gujarat in retail stock broking area with 45 branches, 350 franchisee across India and providing service to more than 1.25.000 clients.